VOLVO PENTA INBOARD DIESEL

D2-75 55 kW (75 hp) crankshaft power acc. to ISO 8665

New generation D2 for enhanced yacht comfort

The new generation Volvo Penta D2 series is designed to meet the most stringent environmental legislation – US EPA Tier 3. Further reduced sound level and low cruising rpm gives quiet running and low vibrations. The 115A alternator with a built-in charging sensor provides rapid charging for onboard electrical needs.

The base engine is developed for

industrial applications and marinized

for the highest marine demands. This

guarantees a reliable engine with a

Smooth running with very low vibration levels is achieved through a

dynamically balanced design incor-

porating a flywheel of high rotating

The new engine with re-designed

combustion chambers and lower en-

gine speed - 2700-3000 rpm - to-

gether with the new inlet air silencer

gives the highest comfort on board.

3 dBA from an already low level.

The noise is further reduced by up to

The engine's high torque provides

excellent operating characteristics to

aid maneuvering, particularly in con-

The engine has EVC instrumenta-

tion and NMEA interface for present-

ing engine data on chart plotters.

The new generation D2 meets the

world's most stringent emission legis-

lation – US EPA Tier 3. The particulate emissions are now reduced by 25%.

The D2-75 is certified according to

BSO, EU RCD and US EPA Tier 3.

mass and high efficiency rubber

long service life.

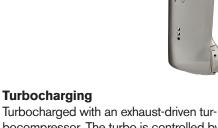
Comfort

isolation.

fined spaces.

Environment





bocompressor. The turbo is controlled by a wastegate valve and gives a considerably higher torque at low engine speed. The turbo also acts as an additional silencer both on the induction side and on the exhaust side.

Aftercooler

The aftercooler cools the compressed and heated air and raises its oxygen content so that the engine can use the fuel more efficiently.

Service Life

The D2-75 is fitted with freshwater cooling as standard. This reduces internal corrosion and enables the engine to maintain a consistent and optimal working temperature under all conditions.

To avoid galvanic corrosion the engine is equipped with a unique electrical isolation between engine and S-drive.

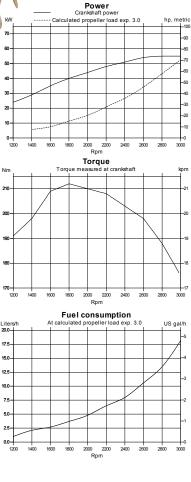
Charging capacity

The 115A alternator with an electronic sensor makes it possible to use a higher battery capacity and have fully charged batteries on board. Even at idle speed, the alternator gives more than 35A, and at cruising speed it delivers approx. 100A.

Transmissions

Eight matched transmission options are available, each built for durability and smooth running.









D2-75

Technical description: Engine block and head

- Cylinder block and cylinder head manufactured from high grade cast iron. Crankcase features a rigid tunnel block design.
- Chrome molybdenum forged crankshaft, statically and dynamically balanced with integral counterweights. Pistons are cast from high silicon aluminum, are heat treated and fitted with two cast iron, chromium faced compression rings and a single oil ring.
- Replaceable, hardened valve seats
- _ Elastic coupling on flywheel

Engine mounting

Tuned front and rear cushion-type rubber mounts. Adjustable.

Lubrication system

- Spin-on fullflow oil filter
- Separate oil scavenger pipe
- -Closed circuit crankcase ventilation
- One top and one side oil filling position _

Fuel system

- Flange mounted, cam driven in-line injection pump
- Feed pump with hand primer
- Spin-on type fine fuel filter _

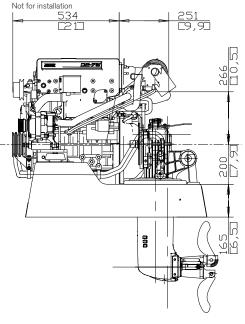
Technical Data

Engine designation	D2-75
Crankshaft power, kW (hp)	55 (75)
Propeller shaft power, kW (hp)	53 (72)
Engine speed, rpm	2700-3000
Displacement, I (in ³)	2.2 (134.2)
Number of cylinders	4
Bore/stroke, mm (in.)	84/100 (3.31/3.94)
Compression ratio.	23.3:1
Dry weight with	
reverse gear HS25A/MS25, kg (lb)	264/258 (582/569
	004 (500)

Dry weight with saildrive 150S, kg (lb) ... 264 (582) Duty rating: R5

Technical data according to ISO 8665. With fuel having an LVH of 42,700 kJ/kg and density of 840 g/liter at 15°C (60°F). Mer-Chant fuel may differ from this specification which will influence engine power output and fuel consumption. The engine is certified according to BSO, EU RCD and US EPA Tier 3.

Dimensions D2-75/150S/MS25A



- Auxiliary stop button on engine
- Air inlet and exhaust system
- Freshwater cooled exhaust manifold and seawater cooled exhaust elbow
- Turbocharged with wastegate

Cooling system

- Freshwater cooling system governed by thermostat
- Tubular heat exchanger with integral expansion tank
- Easily accessible sea water pump and impeller

Electrical system

- 12V corrosion-protected electrical system
- 115A marine alternator
- 24V alternator as option
- Charging regulator with electronic sensor for voltage drop compensation
- Glow plugs for excellent cold starting Electric starter motor (2.0 kW out-
- put)
- Electrical stop
- Extension cable harness with plugin connection available in various lengths

EVC instruments

- Start/stop panel
- Tachometer with alarms and engine hour counter
- Options:
- Separate instruments for:
- Fuel level
- Temperature
- Voltage
- LCD display with multisensor
- NMEA interface presenting engine data on chart plotters

Choice of transmissions:

HS25A Hydraulic - drop center with 8° down

- angled output shaft. Trolling valve kit available.
- Ratio 2,29:1/2,29:1 (RH/LH) and
- 2,71:1/2,71:1 (RH/LH).

MS25A Mechanical - drop center with 8° down angled output shaft.

- - Ratio 2.23:1/2.74:1 (RH/LH) and 2.74:1/2.74:1 (RH/LH).

MS25L Mechanical - drop center with straight

- output shaft.
- Ratio 2.27:1/2.10:1 (RH/LH) and 2.74:1/2.72:1 (RH/LH).

S-drive 150S. The S-drive can be mounted with reverse installation of the engine. Ratio 2.19:1. The drive is also available in an SR version.

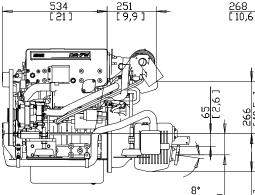
Accessories

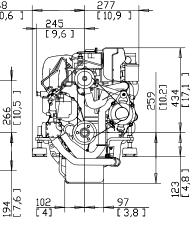
[4.3]

- Electronic shift and throttle
- Engine controls and steering systems
- Extra alternator kits _
- Battery and battery switches
- Hot water systems
- Separate expansion tanks
- Cooling water seacocks, strainers and hoses
- Exhaust systems and hull fittings
- Fuel systems including filters, pipes etc.
- _ Pulleys and universal brackets for power takeoff (PTO)
- Propeller shaft systems and propellers
- Chemical products paints, oils, cleaners etc.

Contact your local Volvo Penta dealer for further information. Not all models, standard equipment and accessories are available in all countries. All specifications are subject to change without notice.

The engine illustrated may not be entirely identical to production standard engines







AB Volvo Penta SE-405 08 Göteborg, Sweden www.volvopenta.cc

)

9)